## Programming Principles in Python (CSCI 503/490)

### Control Statements

Dr. David Koop

(some slides adapted from Dr. Reva Freedman)






## <u>Assignment 1</u>

- Due Friday
- Get acquainted with Python using notebooks
- Make sure to follow instructions
  - Name the submitted file a1.ipynb
  - Put your name and z-id in the first cell
  - Label each part of the assignment using markdown
  - Make sure to produce output according to specifications
- ipynb files are in a JSON format. Please maintain the ipynb extension!
- Questions?





2

## Assignment 2

Out soon









### D. Koop, CSCI 503/490, Fall 2022

### Quiz





- Which is **not** a *valid* python identifier? (a) señora
  - (b) anotherVar
  - (C) else
  - (d) int









- What does "Repeat " + 2 evaluate to? (a) "Repeat Repeat "
  - (b) "Repeat 2"
  - (C) 9
  - (d) There is an error









• What is the programming environment we are using in this course? (a) Observable (b) Jupyter (c) Mars (d) Zen





7

• Which is a programming principle? (a) Use Loops Sparingly (b) Duplicate Code Often (c) Don't Repeat Yourself (d) Make Code Complex







- What does 3 + 9 // 2 evaluate to? (a) 8
  - **(b)** 7.5 (C) 7
  - (d) 8.







### Questions?





## Identifiers

- A sequence of letters, digits, or underscores, but...
- Also includes unicode "letters", spacing marks, and decimals (e.g.  $\Sigma$ ) • Must begin with a letter or underscore ()
- Why not a number?
- Case sensitive (a is different from A)
- Conventions:
  - Identifiers beginning with an underscore () are reserved for system use - Use underscores (a long variable), not camel-case (aLongVariable) - Keep identifier names less than 80 characters
- Cannot be reserved words





## lypes

- Don't worry about types, but think about types
- Variables can "change types"
  - -a = 0
    - a = "abc"
    - a = 3.14159
- Actually, the name is being moved to a different value
- You can find out the type of the value stored at a variable v using type (v)
- Some literal types are determined by subtle differences
  - 1 vs 1. (integer vs. float)
  - 1.43 vs 1.43 j (float vs. imaginary)
- Can do explicit type conversion (int, str, float)

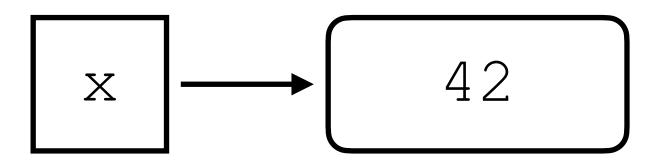




## Assignment

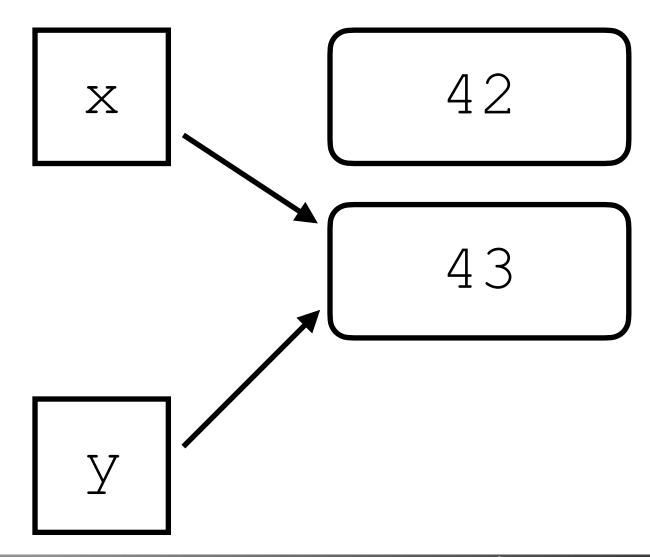
- The = operator: a = 34; c = (a + b) \*\* 2
- Python variables are actually pointers to objects
- Also, augmented assignment: +=, -=, \*=, /=, //=, \*\*=

$$x = 42$$



D. Koop, CSCI 503/490, Fall 2022

### + b) \*\* 2 **ers** to objects -=, \*=, /=, //=, \*\*= x = x + 1 y = x







## Simultaneous Assignment & Assignment Expressions

- Simultaneous assignment leaves less room for error:
  - x, y = y, x
- Assignment expressions use the walrus operator :=
  - (my\_pi := 3.14159) \* r \*\* 2 + a \*\* 0.5/my\_pi
  - Use cases: if/while statement check than use, comprehensions





D. Koop, CSCI 503/490, Fall 2022

### Control Statements





## Boolean Expressions

- Type bool: True Or False
- Note capitalization!
- Comparison Operators: <, <=, >, >=, ==, !=
  - Double equals (==) checks for equal values,
  - Assignment (=) assigns values to variables
- Boolean operators: not, and, or
  - Different from many other languages (!, &&, ||)
- More:
  - is: exact same object (usually a\_variable is None)
  - in: checks if a value is in a collection (34 in my\_list)

### D. Koop, CSCI 503/490, Fall 2022

=, ==, != Jal values, Variables

variable is None) Mon(34 in my\_list)





## if and else

- Blocks (suites) only executed if the condition is satisfied
- if <boolean expression>:
   <then-block>
- if <boolean expression>: <then-block>

else:


<else-block>

- Remember colon (:)
- Remember indentation

### D. Koop, CSCI 503/490, Fall 2022

### • if a < 34: b = 5 else: b = a - 34





### elif is a shortcut

```
• if a < 10:
    print("Small")
else:
    if a < 100:
        print("Medium")
else:
        if a < 1000:
            print("Large")
else:
            print("X-Large")
```

Indentation is critical so else-if branches can become unwieldy (elif helps)

### D. Koop, CSCI 503/490, Fall 2022

• if a < 10: print("Small") elif a < 100: print("Medium") elif a < 1000: print("Large") else: print("X-Large")





### pass

- pass is a no-op
- Python doesn't allow an empty block so pass helps with this
- Used when commenting out code blocks
- if a < 10: print("Small") elif a < 100: print("Medium") elif a < 1000: pass else: print ("X-Large")

### # print("Large") <- block would be empty (comments don't count)</pre>







### while

- while repeats the execution of the block
- while <boolean expression>: <loop-block>
- Condition is checked at the beginning and before each repeat
- If condition is False, loop will never execute
- Don't use a while loop to iterate (use for loop instead)
- Example:
  - -d = 100while d > 0: a = get next input()  $\mathbf{C}$ -= a







## break and continue

- break: immediately exit the current loop
- the condition again
- while d > 0: a = get next input() if a > 100:break if a < 10:continue d -= a
- These are similar to goto statements in that they can jump from one statement to another part of the code but scoped to the current loop

• continue: stop loop execution and go back to the top of the loop, checking







## The Go To Statement Debate

### **Go To Statement Considered Harmful**

dynamic progress is only characterized when we also give to which call of the procedure we refer. With the inclusion of procedures Key Words and Phrases: go to statement, jump instruction, we can characterize the progress of the process via a sequence of branch instruction, conditional clause, alternative clause, repettextual indices, the length of this sequence being equal to the itive clause, program intelligibility, program sequencing dynamic depth of procedure calling. CR Categories: 4.22, 5.23, 5.24

EDITOR:

Let us now consider repetition clauses (like, while B repeat A or repeat A until B). Logically speaking, such clauses are now For a number of years I have been familiar with the observation superfluous because we can express repetition with the aid of

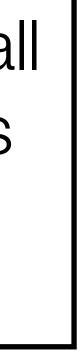
been urged to do so.

namic index," inexorably counting the ordinal number of the My first remark is that, although the programmer's activity corresponding current repetition. As repetition clauses (just as ends when he has constructed a correct program, the process procedure calls) may be applied nestedly, we find that now the taking place under control of his program is the true subject progress of the process can always be uniquely characterized by a matter of his activity, for it is this process that has to accomplish (mixed) sequence of textual and/or dynamic indices. the desired effect; it is this process that in its dynamic behavior The main point is that the values of these indices are outside has to satisfy the desired specifications. Yet, once the program has programmer's control; they are generated (either by the write-up been made, the "making" of the corresponding process is deleof his program or by the dynamic evolution of the process) whether gated to the machine. he wishes or not. They provide independent coordinates in which My second remark is that our intellectual noware are rather to departing the program of the program

### D. Koop, CSCI 503/490, Fall 2022

### "...I became convinced that the go to statement should be abolished from all 'higher level' programming languages... The go to statement as it stands is just too primitive; it is too much an invitation to make a mess of one's program."











that supported the supposition that GOTOs are harmful (I presume this is not because nobody has tried). Nonetheless, people

```
for i := 1 to n
do begin
 for j := 1 to n do
   if x[i, j]<>0
     then goto reject;
 writeln
('The first all-zero
                rowis', i);
 break;
reject: end;
many avoided GUIUS. Eight of
```

10 4 01ources. them produced 13- or 14-line prostudy grams using a flag to indicate when an all-zero row was found. on ore-(The other two programs were have become a religious doctrine,

i := 1;repeat i := 1;allzero := **true**; while (j <= n) and allzero</pre> do begin **if** x[i, j]<>0 then allzero := false; j := j + 1;end; i := i + 1;until (i>n) or allzero;  $\mathbf{v}^{\mathbf{v}\mathbf{c}}$  if  $i \leq = n$ we then writeln lin ('The first all-zero eac Communications of the ACM 196 Ιh

I do not know if I can do anydeeply entrenched dogma. At least i := 1;repeat I can attempt to reopen the discusi := 1;sion by showing a clearcut inwhile  $(j \le n)$ stance where **GOTO**s significantly and (with the

program with GUTUS is more complex." In short, the belief that **GOTO**s are harmful appears to have become a religious doctrine, unassailable by evidence.

('The first all-zero row is ', i - 1);

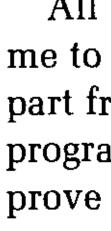
After reviewing the various **GOTO**-less versions, I was able to eliminate the flag and reduce the

```
i := 1;
repeat
 i := 1;
 while (j \le n)
 and (x[i, j] = 0) do
   j:=j+1;
 i := i + 1;
until (i > n) or (j > n);
if j > n
   then writeln
('The first all-zero
              row is', i - 1;
```

### "All of any experiences compale the to part from the the organa of Goto-less programming. It has failed to prove its merit"

Frank Rubin The Contest Center *P.O. Box* 1660 Wappingers Falls. NY 12590











## Programming Principles: break, continue, goto

- ACM the published a number of critiques of Rubin's letter, Dijkstra also wrote some notes on this: bugs, maybe the language is bad...
- Most computer scientists agree that the problem was over-use, not that the statement is never useful
- Break and continue are more structured gotos because they apply only to the current block
- Breaks and continues at the top of a loop are better
- Multi-level breaks are annoying (compare with return statements in functions)













## Continue at the beginning of a loop

- Like elif, can help with indentation
- while  $x \ge 0$ : d = get data()if d is not None: # do stuff

### D. Koop, CSCI 503/490, Fall 2022

### • while $x \ge 0$ : d = get data()if d is None: continue # do stuff









## Loop Styles

- Loop-and-a-Half d = get data() # priming rd while check(d): # do stuff d = get data()
- Infinite-Loop-Break while True: d = get data()if not check(d): break # do stuff

D. Koop, CSCI 503/490, Fall 2022

### • Better way?










## Loop Styles

- Loop-and-a-Half
  d = get\_data() # priming rd
  while check(d):
   # do stuff
  d = get data()
- Infinite-Loop-Break
  while True:
   d = get\_data()
   if check(d):
   break
   # do stuff

D. Koop, CSCI 503/490, Fall 2022

# Assignment Expression (Walrus) while check(d := get\_data()): # do stuff





27

### do-while

- do-while loops always execute at least once
- There is no do-while loop construct in Python
- Can set the condition so that it is always True first time through the loop • ... or move the break to the end of the loop









• # while loop - summing the numbers 1 to 10 n = 10cur sum = 0# sum of n numbers i = 0while i <= n: i = i + 1cur sum = cur sum + i

D. Koop, CSCI 503/490, Fall 2022

print("The sum of the numbers from 1 to", n, "is ", cur sum)





Northern Illinois University









• # while loop - summing the numbers 1 to 10 n = 10cur sum = 0# sum of n numbers i = 0while  $i \leq n$ : cur sum = cur sum + i

### i = i + 1

print("The sum of the numbers from 1 to", n, "is ", cur sum)

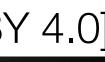
D. Koop, CSCI 503/490, Fall 2022





Northern Illinois University









• # while loop - summing the numbers 1 to 10 n = 10cur sum = 0# sum of n numbers i = 0while i != n: cur sum = cur sum + i i = i + 1

print("The sum of the numbers from 1 to", n, "is ", cur sum)

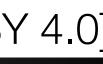
D. Koop, CSCI 503/490, Fall 2022





Northern Illinois University











## For Loop

- for loops in Python are really **for-each** loops
- Always an element that is the current element
  - Can be used to iterate through iterables (containers, generators, strings)
  - Can be used for counting
- for i in range(5): print(i) # 0 1 2 3 4
- range (5) generates the numbers 0,1,2,3,4







## Range

- Python has lists which allow enumeration of all possibilities: [0,1,2,3,4]
- Can use these in for loops
- for i in [0,1,2,3,4]: print(i) # 0 1 2 3 4
- **but** this is less efficient than range (which is a generator)
- for i in range(5): print(i) # 0 1 2 3 4
- List must be stored, range doesn't require storage • Printing a range doesn't work as expected: - print(range(5)) # prints "range(0, 5)"

- print(list(range(5)) # prints "[0, 1, 2, 3, 4]"







## Range

Different method signatures

- range(n) → 0, 1, ..., n-1

- range(start, end)  $\rightarrow$  start, start + 1, ..., end 1
- range(start, end, step)
- Negative steps:
  - range(0,4,-1) # <nothing>
  - range(4,0,-1) # 4 3 2 1
- Floating-point arguments are **not** allowed

### D. Koop, CSCI 503/490, Fall 2022

 $\rightarrow$  start, start + step, ... < end







• # for loop - summing the numbers 1 to 10 n = 10cur sum = 0for i in range(n): cur sum += i

### D. Koop, CSCI 503/490, Fall 2022

### print("The sum of the numbers from 1 to", n, "is ", cur sum)









• # for loop - summing the numbers 1 to 10 n = 10cur sum = 0for i in range(n+1): cur sum += i

### D. Koop, CSCI 503/490, Fall 2022

### print("The sum of the numbers from 1 to", n, "is ", cur sum)









• # for loop - summing the numbers 1 to 10 n = 10cur sum = 0for i in range(1, n+1): cur sum += i

### D. Koop, CSCI 503/490, Fall 2022

### print("The sum of the numbers from 1 to", n, "is ", cur sum)









