# Programming Principles in Python (CSCI 503)

### Control Statements

Dr. David Koop

(some slides adapted from Dr. Reva Freedman)





# Identifiers

- A sequence of letters, digits, or underscores, but...
- Also includes unicode "letters", spacing marks, and decimals (e.g.  $\Sigma$ ) • Must begin with a letter or underscore ()
- Why not a number?
- Case sensitive (a is different from A)
- Conventions:
  - Identifiers beginning with an underscore () are reserved for system use - Use underscores (a long variable), not camel-case (aLongVariable) - Keep identifier names less than 80 characters
- Cannot be reserved words

### D. Koop, CSCI 503/490, Fall 2021





2

# lypes

- Don't worry about types, but think about types
- Variables can "change types"
  - -a = 0
    - a = "abc"
    - a = 3.14159
- Actually, the name is being moved to a different value
- You can find out the type of the value stored at a variable v using type (v)
- Some literal types are determined by subtle differences
  - 1 vs 1. (integer vs. float)
  - 1.43 vs 1.43 j (float vs. imaginary)
- Can do explicit type conversion (int, str, float)





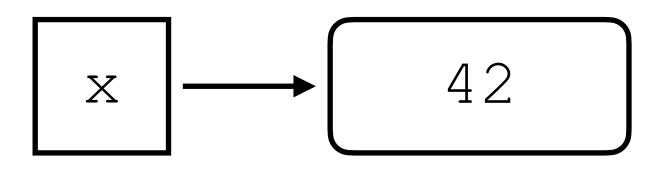




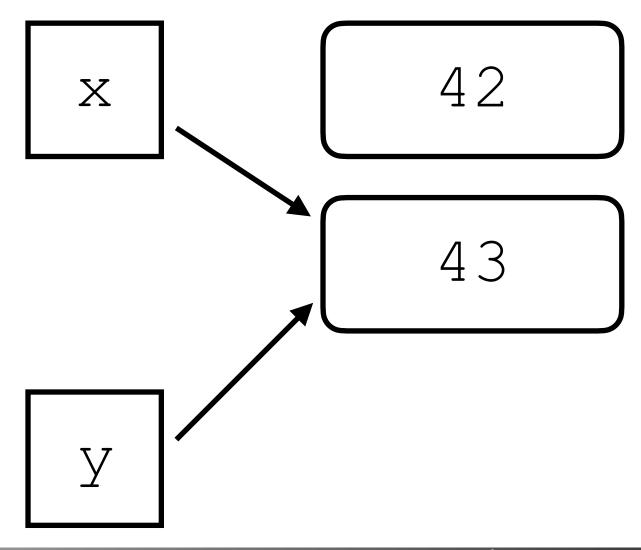
# Assignment

- The = operator: a = 34; c = (a + b) \*\* 2
- Python variables are actually **pointers** to objects
- Also, augmented assignment: +=, -=, \*=, /=, //=, \*\*=

$$x = 42$$



$$\begin{array}{rcl} x &=& x &+& 1 \\ y &=& x \end{array}$$







# Simultaneous Assignment & Assignment Expressions

- Simultaneous assignment leaves less room for error:
  - x, y = y, x
- Assignment expressions use the walrus operator :=
  - (my pi := 3.14159) \* r \*\* 2 + a \*\* 0.5/my pi
  - Use cases: if/while statement check than use, comprehensions









# <u>Assignment 1</u>

- Due Today
- Get acquainted with Python using notebooks
- Make sure to follow instructions
  - Name the submitted file a1.ipynb
  - Put your name and z-id in the first cell
  - Label each part of the assignment using markdown
  - Make sure to produce output according to specifications
- ipynb files are in a JSON format. Please maintain the ipynb extension!
- Questions?









# Assignment 2

- FRACTRAN programs
- Out soon





# **Boolean Expressions**

- Type bool: True Or False
- Note capitalization!
- Comparison Operators: <, <=, >, >=, ==, !=
  - Double equals (==) checks for equal values,
  - Assignment (=) assigns values to variables
- Boolean operators: not, and, or
  - Different from many other languages (!, &&, ||)
- More:
  - is: exact same object (usually a variable is None)
  - in: checks if a value is in a collection (34 in my list)







# if and else

- Blocks (suites) only executed if the condition is satisfied
- if <boolean expression>: <then-block>
- if <boolean expression>: <then-block>

else:

<else-block>

- Remember colon (:)
- Remember indentation

### D. Koop, CSCI 503/490, Fall 2021

### • if a < 34: b = 5else: b = a - 34









### elif is a shortcut

```
• if a < 10:
     print("Small")
 else:
     if a < 100:
          print("Medium")
     else:
          if a < 1000:
              print("Large")
          else:
              print("X-Large")
```

### D. Koop, CSCI 503/490, Fall 2021

• if a < 10: print("Small") elif a < 100:print("Medium") elif a < 1000: print("Large") else: print("X-Large")

### Indentation is critical so else-if branches can become unwieldy (elif helps)





### pass

- pass is a no-op
- Python doesn't allow an empty block so pass helps with this
- Used when commenting out code blocks
- if a < 10: print("Small") elif a < 100: print("Medium") elif a < 1000: # print("Large") pass else: print("X-Large")

### <- block would be empty (comments don't count)





11

### while

- while repeats the execution of the block
- while <boolean expression>: <loop-block>
- Condition is checked at the beginning and before each repeat
- If condition is False, loop will never execute
- Don't use a while loop to iterate (use for loop instead)
- Example:
  - -d = 100while d > 0: a = get next input()  $\mathbf{C}$ -= a





# break and continue

- break: immediately exit the current loop
- the condition again
- while d > 0: a = get next input() if a > 100:break if a < 10:continue d -= a
- These are similar to goto statements in that they can jump from one statement to another part of the code but scoped to the current loop

• continue: stop loop execution and go back to the top of the loop, checking







# The Go To Statement Debate

### **Go To Statement Considered Harmful**

dynamic progress is only characterized when we also give to which call of the procedure we refer. With the inclusion of procedures Key Words and Phrases: go to statement, jump instruction, we can characterize the progress of the process via a sequence of branch instruction, conditional clause, alternative clause, repettextual indices, the length of this sequence being equal to the itive clause, program intelligibility, program sequencing dynamic depth of procedure calling. CR Categories: 4.22, 5.23, 5.24

EDITOR:

Let us now consider repetition clauses (like, while B repeat A or repeat A until B). Logically speaking, such clauses are now For a number of years I have been familiar with the observation superfluous because we can express repetition with the aid of

"... I became convinced that the go to statement should be abolished from all 'higher level' programming languages... The go to statement as it stands is just too primitive; it is too much an invitation to make a mess of one's program."

been urged to do so. namic index," inexorably counting the ordinal number of the My first remark is that, although the programmer's activity corresponding current repetition. As repetition clauses (just as ends when he has constructed a correct program, the process procedure calls) may be applied nestedly, we find that now the taking place under control of his program is the true subject progress of the process can always be uniquely characterized by a matter of his activity, for it is this process that has to accomplish (mixed) sequence of textual and/or dynamic indices. the desired effect; it is this process that in its dynamic behavior The main point is that the values of these indices are outside has to satisfy the desired specifications. Yet, once the program has programmer's control; they are generated (either by the write-up been made, the "making" of the corresponding process is deleof his program or by the dynamic evolution of the process) whether gated to the machine. he wishes or not. They provide independent coordinates in which to departing the program of the program

My second remark is that our intellectual noware are rather

### D. Koop, CSCI 503/490, Fall 2021







14

that supported the supposition that GOTOs are harmful (I presume this is not because nobody has tried). Nonetheless, people

```
for i := 1 to n
do begin
 for j := 1 to n do
   if x[i, j]<>0
     then goto reject;
 writeln
('The first all-zero
                 rowis', i);
 break;
reject: end;
many avoided GUIUS. Eight of
them produced 13- or 14-line pro-
grams using a flag to indicate
```

i := 1;allzero := **true**; do begin **if** x[i, j]<>0 j := j + 1;end; i := i + 1;until (i>n) or allzero;

and (with the

i := 1;

repeat

```
\mathbf{v}\mathbf{v}\mathbf{c} if i \leq = n
10 4 01-
ources.
                                       we
                                              then writeln
study
                                       lin
                                           ('The first all-zero
       when an all-zero row was found.
on
                                       eac
                                                196
                                                      Communications of the ACM
                                       Ιh
ore-
       (The other two programs were
           have become a religious doctrine,
          of reprise the set of part from the
             I do not know if I can do any-
     dogmagolat Gibles programming. "It has failed to prove its merit"
           deeply entrenched dogma. At least
                                           i := 1;
                                           repeat
           I can attempt to reopen the discus-
                                            i := 1;
           sion by showing a clearcut in-
                                            while (j \le n)
           stance where GOTOs significantly
```

program with GUTUS is more complex." In short, the belief that **GOTO**s are harmful appears to have become a religious doctrine, unassailable by evidence.

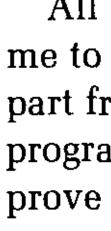
('The first all-zero row is ', i - 1);

After reviewing the various **GOTO**-less versions, I was able to eliminate the flag and reduce the

```
i := 1;
                                            repeat
                                              i := 1;
                                              while (j \le n)
while (j <= n) and allzero</pre>
                                              and (x[i, j] = 0) do
                                               j:=j+1;
                                              i := i + 1;
   then allzero := false;
                                            until (i > n) or (j > n);
                                            if j > n
                                               then writeln
                                            ('The first all-zero
                                                          row is', i - 1;
```

Frank Rubin The Contest Center P.O. Box 1660 Wanningers Falls, NY 12590







15

# Programming Principles: break, continue, goto

- ACM the published a number of critiques of Rubin's letter, Dijkstra also wrote some notes on this: bugs, maybe the language is bad...
- Most computer scientists agree that the problem was over-use, not that the statement is never useful
- Break and continue are more structured gotos because they apply only to the current block
- Breaks and continues at the top of a loop are better
- Multi-level breaks are annoying (compare with return statements in functions)













# Continue at the beginning of a loop

- Like elif, can help with indentation
- while x >= 0: d = get\_data() if d is not None: # do stuff

### D. Koop, CSCI 503/490, Fall 2021

### • while x >= 0: d = get\_data() if d is None: continue # do stuff





# Loop Styles

- Loop-and-a-Half
  d = get\_data() # priming rd
  while check(d):
   # do stuff
  d = get\_data()
- Infinite-Loop-Break
  while True:
   d = get\_data()
   if not check(d):
   break
   # do stuff

D. Koop, CSCI 503/490, Fall 2021

### • Better way?






# Loop Styles

- Loop-and-a-Half
  d = get\_data() # priming rd
  while check(d):
   # do stuff
  d = get data()
- Infinite-Loop-Break
  while True:
   d = get\_data()
   if check(d):
   break
   # do stuff

D. Koop, CSCI 503/490, Fall 2021

# Assignment Expression (Walrus) while check(d := get\_data): # do stuff





19

### do-while

- do-while loops always execute at least once
- There is no do-while loop construct in Python
- Can set the condition so that it is always True first time through the loop • ... or move the break to the end of the loop







• # while loop - summing the numbers 1 to 10 n = 10cur sum = 0# sum of n numbers i = 0while i <= n: i = i + 1cur sum = cur sum + i

D. Koop, CSCI 503/490, Fall 2021

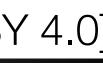
print("The sum of the numbers from 1 to", n, "is ", cur sum)





Northern Illinois University











• # while loop - summing the numbers 1 to 10 n = 10cur sum = 0# sum of n numbers i = 0while  $i \leq n$ : cur sum = cur sum + i

### i = i + 1

print("The sum of the numbers from 1 to", n, "is ", cur sum)

D. Koop, CSCI 503/490, Fall 2021





Northern Illinois University









• # while loop - summing the numbers 1 to 10 n = 10cur sum = 0# sum of n numbers i = 0while i != n: cur sum = cur sum + i i = i + 1

print("The sum of the numbers from 1 to", n, "is ", cur sum)

D. Koop, CSCI 503/490, Fall 2021





Northern Illinois University









# For Loop

- for loops in Python are really for-each loops
- Always an element that is the current element
  - Can be used to iterate through iterables (containers, generators, strings)
  - Can be used for counting
- for i in range(5): print(i) # 0 1 2 3 4
- range (5) generates the numbers 0,1,2,3,4







# Range

- Python has lists which allow enumeration of all possibilities: [0,1,2,3,4]
- Can use these in for loops
- for i in [0,1,2,3,4]: print(i) # 0 1 2 3 4
- **but** this is less efficient than range (which is a generator)
- for i in range(5): print(i) # 0 1 2 3 4
- List must be stored, range doesn't require storage • Printing a range doesn't work as expected: - print(range(5)) # prints "range(0, 5)"

- print(list(range(5)) # prints "[0, 1, 2, 3, 4]"







# Range

Different method signatures

- range(n)  $\rightarrow 0$ , 1, ..., n-1

- range(start, n)  $\rightarrow$  start, start + 1, ..., start + (n-1)
- range(start, n, step)

- Negative steps:
  - range(0,4,-1) # <nothing>
  - range(4,0,-1) # 4 3 2 1
- Floating-point arguments are **not** allowed

### D. Koop, CSCI 503/490, Fall 2021

# $\rightarrow$ start, start + step, ..., start + (n-1)\*step









• # for loop - summing the numbers 1 to 10 n = 10cur sum = 0for i in range(n): cur sum += i

### D. Koop, CSCI 503/490, Fall 2021

### print("The sum of the numbers from 1 to", n, "is ", cur sum)









• # for loop - summing the numbers 1 to 10 n = 10cur sum = 0for i in range(n+1): cur sum += i

### D. Koop, CSCI 503/490, Fall 2021

### print("The sum of the numbers from 1 to", n, "is ", cur sum)









• # for loop - summing the numbers 1 to 10 n = 10cur sum = 0for i in range(1, n+1): cur sum += i

### D. Koop, CSCI 503/490, Fall 2021

### print("The sum of the numbers from 1 to", n, "is ", cur sum)









# Functions

- Call a function f: f(3) or f(3,4) or ... depending on number of parameters • def <function-name>(<parameter-name>): """Optional docstring documenting the function"""
- <function-body>
- def stands for function definition
- docstring is convention used for documentation
- Remember the colon and indentation
- Parameter list can be empty: def f(): ...









## Functions

- Use return to return a value
- def <function-name>(<parameter-names>): # do stuff return res
- Can return more than one value using commas
- def <function-name>(<parameter-names>): # do stuff return res1, res2
- Use simultaneous assignment when calling:
  - $a_{,}$  b = do something(1,2,5)
- If there is no return value, the function returns None (a special value)





